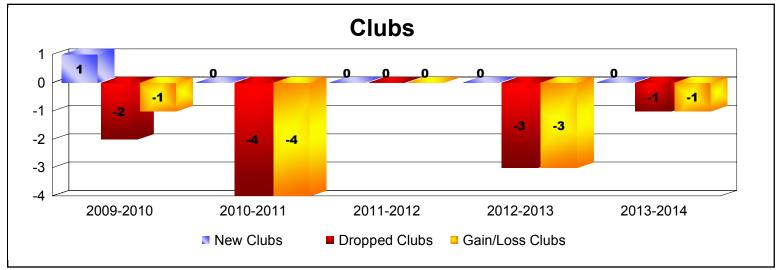
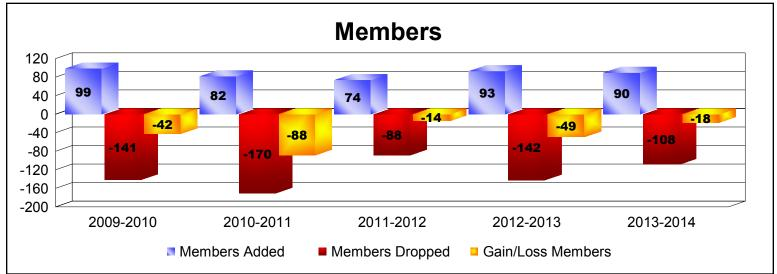
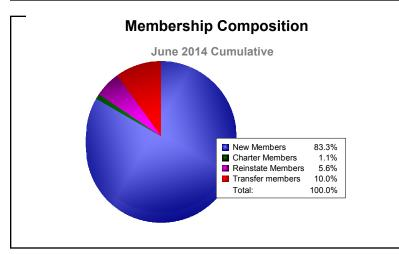
District 13 A

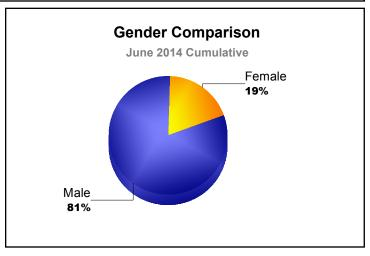
As of June 2014 Cumulative

Year	New Clubs	Dropped Clubs	Gain/ Loss Clubs	New Members	Charter Members	Reinstate Members	Transfer Members	Total Member Added	Total Members Dropped	Gain/ Loss Members
2009-2010	1	-2	-1	68	23	2	6	99	-141	-42
2010-2011	0	-4	-4	72	0	2	8	82	-170	-88
2011-2012	0	0	0	65	0	4	5	74	-88	-14
2012-2013	0	-3	-3	88	0	3	2	93	-142	-49
2013-2014	0	-1	-1	75	1	5	9	90	-108	-18
Average	0	-2	-2	74	5	3	6	88	-130	-42









MBR0065 Page 1 of 1 9/2/2014 12:28:30PM